Presentation Guideline

Tokyo Big Sight 20-23 May 2023

IAQVEC 2023

Indoor Air Quality Ventilation and Energy Conservation



IAQVEC 2023 Indoor Air Quality Ventilation and Energy Conservation



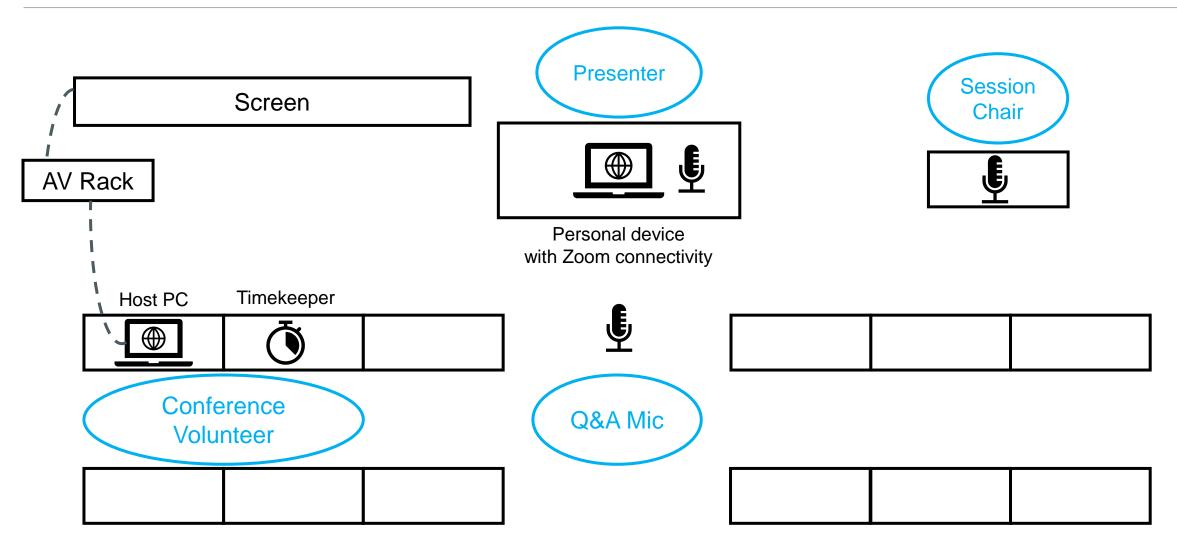
Oral Session Instructions

1

IAQVEC 2023 Presentation Guidelines

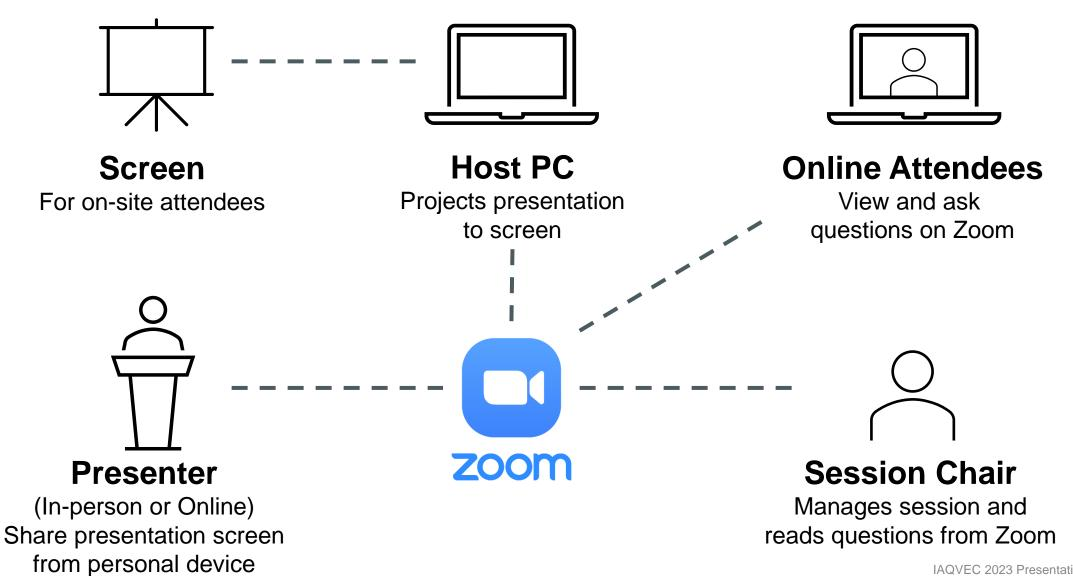
Oral Session Room Layout





Oral Presentation Format





IAQVEC 2023 Presentation Guidelines

3



Hybrid presentation format

- The oral presentations will be done in a hybrid format using Zoom.
- Each session room will have a dedicated Zoom meeting room that can be accessed from the conference website.
- Each presenter will share their presentation screen using Zoom's "Screen Share" function from their own device when it is time for them to present.
 - Please note that we will not be collecting the presentations prior to the conference.
- The host PC will project the shared presentation to the screen for the audience.
- Online attendees may view the presentations from by entering the Zoom meeting room.

Presentation Time



- The presentation time for oral presentations will be 10 minutes with an additional 4 minutes to answer questions from the participants. Be mindful of the allotted time for your presentation and be courteous to other presenters and the session chair.
- The following warning bells will indicate how much time you have left.
 - The first warning bell will ring 1 minute before you are out of time.
 Please consider wrapping up your presentation and summarizing your results.
 - The second warning bell will ring when your time is up.
 - The final warning bell will ring when the Q&A session is over.



- The format of the presentation slide is up to the presenter's discretion.
 - All text and figures should be easily visible from a distance.
 - Use visual aids such as graphs, charts, and images to help illustrate your points.
- If a sample presentation and format is needed, please download from the following link :
 - <u>https://iaqvec2023.org/presenter_information.html</u>
- IAQVEC 2023 logo should be included on the title slide.
 - Adobe Illustrator File (.ai): https://iaqvec2023.org/Logo.ai
 - Vector Graphic file (.svg): https://iaqvec2023.org/Logo.svg



Arriving at the session room

• The presenters must arrive at the session room **no later than 5 minutes before** the session start time. Please note that the presentation order may be subject to change. If a speaker is late, an extension or change of presentation time will not be permitted.

Setting up for your presentation

- Please **bring your own personal device** that can connect to the conference Zoom meeting room unless prior arrangements have been made with the conference committee.
- Connect to the conference Wi-fi network on your device. From the conference website, enter the Zoom meeting room corresponding to the session and keep your mic muted.
- Change your Zoom display name to include your submission number with your name [ex. C000001 John Smith]



Presenting

- When instructed by the session chair, bring your device to the podium and share your presentation screen on Zoom. Please keep your mic muted and use the provided mic.
 - [Online Presenters] : When instructed by the session chair, share your screen on Zoom and unmute your mic. It is highly recommended you turn on your camera during your presentation.
- Once your presentation is over, engage in the Q&A session and answer any questions from the audience.
- Be mindful of the allotted time for your presentation and be courteous to other presenters and the session chair.

IAQVEC 2023 Indoor Air Quality Ventilation and Energy Conservation



Joining the Conference Zoom Meeting

The following slides contain instructions on how to join the Conference Zoom Meeting after logging in to the conference website.

Joining the Conference Zoom Meeting







Welcome to IAQVEC 2023!

Sessions

Joining the Conference Zoom Meeting

605

Conference Tower

 \leftarrow

8 am International

Conference Hall



m	n Meeti	ng	Indoor Air Quality Ventilation and Energy Conservation				
	IAQVEC2023		Display switching				
er	607 Conference Tower	608 Conference Tower	609 Conference Tower	610 Conference Tower			

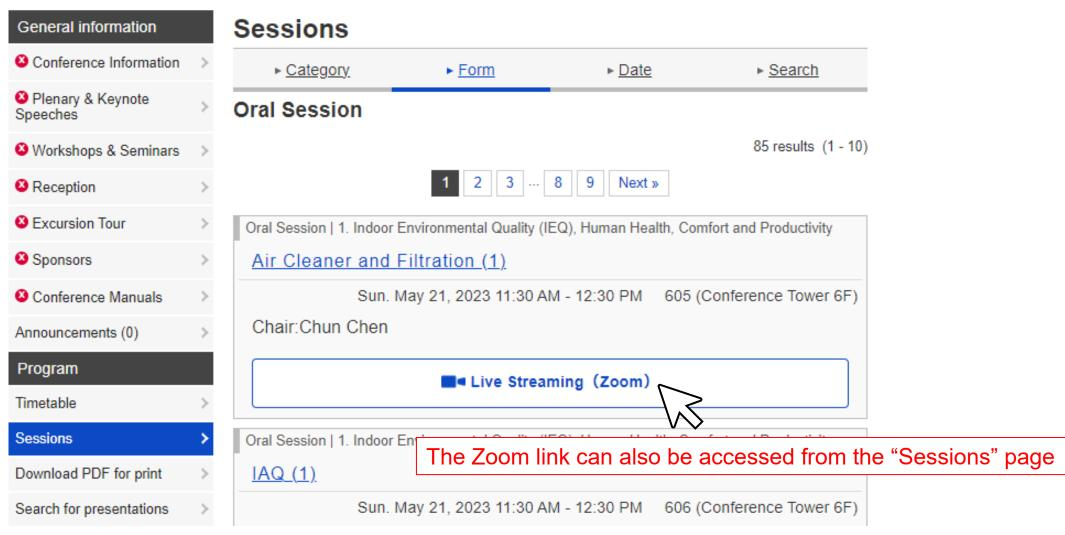
9	Opening						
am	Opening Ceremony						
	Event						
10	Plenary Speech						
10	Plenary Speech						
am	Event						
11	Streaming (Zoom)						
am		-					
		Oral Session	Dral Session	Oral Session	Oral Session	Oral Session	Oral Session
		Air Cleaner and	<u>AQ (1)</u>	Building Material (1)	Ventilation (1)	<u>IEQ (1)</u>	<u>ZEB (1)</u>
12		Air Cleaner and Filtration (1)	<u>AQ (1)</u> 1. Indoor	3. Energy Efficient	2. Ventilation and	1. Indoor	4. Nearly Zero Energy
12 pm							
		Filtration (1) 1. Indoor Environmental Quality	1. Indoor	3. Energy Efficient	2. Ventilation and	1. Indoor	4. Nearly Zero Energy
		Filtration (1) 1. Indoor Environmental Quality (IEQ), Human Health, Comfort and	1. Indoor	3. Energy Efficient	2. Ventilation and	1. Indoor Environmental Quality	4. Nearly Zero Energy
pm		Filtration (1) 1. Indoor Environmental Quality (IEQ), Human Health, Comfort and Productivity	1. Indoor	3. Energy Efficient	2. Ventilation and	1. Indoor Environmental Quality Legend	4. Nearly Zero Energy
pm 1		Filtration (1) 1. Indoor Environmental Quality (IEQ), Human Health, Comfort and	1. Indoor Environmental Quality	3. Energy Efficient and Healthv HVAC	2. Ventilation and Airflow in Buildings	1. Indoor Environmental Quality Legend Opening Plenary Speech	4. Nearly Zero Energy Buildings and Smart
pm 1		Eiltration (1) 1. Indoor Environmental Quality (IEQ), Human Health, Comfort and Productivity Chair: Chair: Streaming	1. Indoor Environmental Quality	3. Energy Efficient and Healthv HVAC	2. Ventilation and Airflow in Buildings	1. Indoor Environmental Quality Legend Opening	4. Nearly Zero Energy Buildings and Smart
pm 1 pm		Eiltration (1) 1. Indoor Environmental Quality (IEQ), Human Health, Comfort and Productivity Chair:	1. Indoor Environmental Quality	3. Energy Efficient and Healthv HVAC	2. Ventilation and Airflow in Buildings	1. Indoor Environmental Quality Legend Opening Plenary Speech	4. Nearly Zero Energy Buildings and Smart

Sun. May

606

Conference Towe

TOP > Sessions > Oral Session



IAQVEC 2023

Indoor Air Quality Ventilation and Energy Conservation

IAQVEC 2023 Indoor Air Quality Ventilation and Energy Conservation



Poster Session Instructions



- The poster size must be on an A0 (841mm x 1189mm) paper size or smaller in portrait orientation. Be sure all text and figures are easily visible from a distance.
- IAQVEC 2023 logo should be included on the poster
 - Adobe Illustrator File (.ai): https://iaqvec2023.org/Logo.ai
 - Vector Graphic file (.svg): https://iaqvec2023.org/Logo.svg
- Add your contact information on poster if you would like attendees to contact you for additional questions



 Please upload your poster to the following submission page using your submission number (ex. C000001) and email address

https://confit-vas.atlas.jp/iaqvec2023/slides/login

- Acceptable file formats: .jpg, .jpeg, .png
- Name your file to match your submission number (ex. C000001.png)



Poster Setup:

- Prior to the conference, please be sure to come with your poster printed.
 Please note that we will not be printing posters for presenters.
- On the day of your poster presentation, lookup your submission number on the program to find your room and place your poster at the designated location by **9:00 AM**.

Poster Session

- During the poster session, be prepared to answer questions about your research and provide further explanation of your poster.
- For online poster presenters, attendees can access your poster from our conference page may ask you questions from the contact information on your poster.



Visit <u>IAQVEC2023.org/</u> for more information Email us at <u>iaqvec2023@gmail.com</u> for any questions